

## Modular Cooking Range Line 900XP 2-Burner Gas Boiling Top with 3mm worktop and electric ignition

ITEM #	
MODEL #	
NAME #	
SIS #	
AIA#	



391240 (E9GCGDTC00)

2-Burner (6 kW each) gas Boiling Top with 3mm WorkTop and electronic ignition

### **Short Form Specification**

### Item No.

To be installed on open base installations, bridging supports or cantilever systems. High efficiency flower flame burners with continuous power regulation and optimized combustion. Flame failure device as standard on burners to protect against accidental extinguishing. Electronic ignition for burners. Exterior panels of unit in stainless steel with Scotch Brite finish. Pan supports in heavy duty cast iron. Extra strength work top in heavy duty 3 mm stainless steel. Right-angled side edges to allow flush-fitting junction between units.

### **Main Features**

- Unit to be mounted on open base cupboards, bridging supports or cantilever systems.
- The two 6 kW high efficiency flower flame burners are available in two different sizes to suit high performing cooking requirements of the most demanding customers:
  - -60 mm burners with continuous power regulation from 1,5 to 6 kW
  - -100 mm burners with continuous power regulation from 2.2 kW to 10 kW
- Gas appliance supplied for use with natural or LPG gas, conversion jets supplied as standard.
- Large sized pan support in cast iron (stainless steel as option) with long center fins to allow the use of the largest down to the smallest pans.
- Burners with optimized combustion.
- Flame failure device on each burner protects against gas leakage when accidental extinguishing of the flame occurs.
- The special design of the control knob system guarantees against water infiltration.
- IPX5 water protection.
- Suitable for countertop installation.

### Construction

- Unit is 930 mm deep to give a larger working surface area.
- All exterior panels in Stainless Steel with Scotch Brite finishing.
- Model has right-angled side edges to allow flush fitting joints between units, eliminating gaps and possible dirt traps.
- Electric ignition.
- AISI 304 stainless steel worktop, 3mm thick.

#### APPROVAL:





## Modular Cooking Range Line 900XP 2-Burner Gas Boiling Top with 3mm worktop and electric ignition

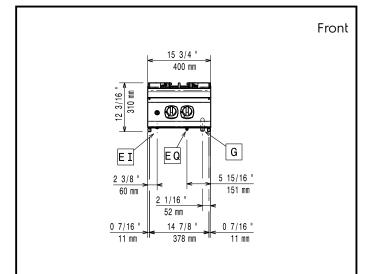
## **Optional Accessories**

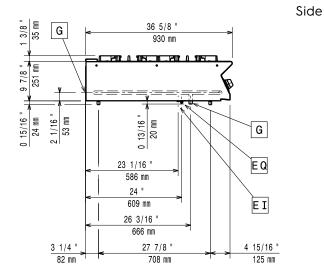
• •		
<ul> <li>Junction sealing kit</li> </ul>	PNC 206086	
<ul> <li>Draught diverter, 120 mm diameter</li> </ul>	PNC 206126	
<ul> <li>Matching ring for flue condenser, 120 mm diameter</li> </ul>	PNC 206127	
<ul> <li>Support for bridge type installation, 800mm</li> </ul>	PNC 206137	
Support for bridge type installation, 1000mm	PNC 206138	
Support for bridge type installation, 1200mm	PNC 206139	
Support for bridge type installation, 1400mm	PNC 206140	
Support for bridge type installation, 1600mm	PNC 206141	
Support for bridge type installation, 400mm	PNC 206154	
Single burner radiant plate for pan support	PNC 206170	
Single burner smooth plate for direct cooking - fits frontal burners only	PNC 206171	
Single burner ribbed plate for direct cooking - fits frontal burners only	PNC 206172	
Water column with swivel arm (water column extension not included)	PNC 206289	
Water column extension for 900 line	PNC 206290	
Stainless steel double grid for 2 burners	PNC 206298	
Chimney upstand, 400mm		
Back handrail 800 mm	PNC 206303	
	PNC 206308	_
Back handrail 1200 mm  The second second 1/0 me state 120 mm	PNC 206309	
<ul> <li>Flue condenser for 1/2 module, 120 mm diameter</li> </ul>	PNC 206310	
<ul> <li>Wok pan support for open burners (700/900)</li> </ul>	PNC 206363	
<ul> <li>Kit town gas nozzles (G150) for 900 gas boiling top</li> </ul>	PNC 206384	
<ul> <li>Chimney grid net, 400mm (700XP/900)</li> </ul>	PNC 206400	
<ul> <li>Side handrail-right/left hand (900XP)</li> </ul>	PNC 216044	
<ul> <li>Frontal handrail, 400mm</li> </ul>	PNC 216046	
Frontal handrail, 800mm	PNC 216047	
Frontal handrail, 1200mm	PNC 216049	
<ul> <li>Frontal handrail, 1600mm</li> </ul>	PNC 216050	
<ul> <li>Large handrail - portioning shelf, 400mm</li> </ul>	PNC 216185	
Large handrail - portioning shelf, 800mm	PNC 216186	
<ul> <li>2 side covering panels for top appliances</li> </ul>	PNC 216278	
Drilled false bottom half module for bain-marie	PNC 921622	
Pressure regulator for gas units	PNC 927225	



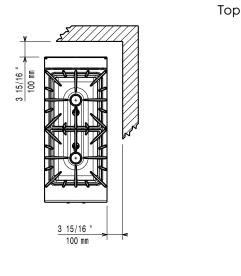


# Modular Cooking Range Line 900XP 2-Burner Gas Boiling Top with 3mm worktop and electric ignition





Electrical inlet (power) Gas connection



### Gas

Gas Power:

391240 (E9GCGDTC00) 12 kW

Standard gas delivery: Natural Gas G20 (20mbar)

Gas Type Option: LPG;Natural Gas

Gas Inlet: 1/2"

### **Key Information:**

Front Burners Power: 6 - kW **Back Burners Power:** 6 - 0 kW

**Back Burners Dimension -**

mm

Ø 60

Front Burners Dimension -

Ø 60

0.28 m<sup>3</sup>

mm 400 mm External dimensions, Width: 930 mm External dimensions, Depth: External dimensions, Height: 250 mm Net weight: 43 kg 45 kg Shipping weight: Shipping height: 540 mm Shipping width: 1020 mm Shipping depth: 500 mm

If appliance is set up or next to or against temperature sensitive furniture or similar, a safety gap of approximately 150 mm should be maintained or some form of heat

insulation fitted.

Shipping volume:

Certification group: N9CG



Modular Cooking Range Line 900XP 2-Burner Gas Boiling Top with 3mm worktop and electric ignition